
Radioactive Isotopes

Absolute dating and melt origin constraints





Radioactive isotopes

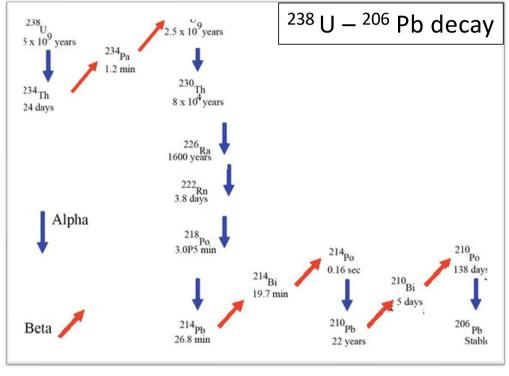
There are many naturally occurring isotopes that are radioactive – They decay to a stable or observationally stable isotope over time.

Some of these isotopes decay so slowly that they are useful as geochronometers – their half-lifes are long enough to calculate geological timespans (e.g. ²³⁸ U decays to ²⁰⁶ Pb in 4.47 x 10⁹ years).

This also means that some radioactive isotopes are inherited from the original composition of the Earth.

The relationships of certain isotopes can be used as tracers – Telling us something about the origin of e.g. a volcanic rock

(Ellam, 2021)



(Salih Muhammad, 2020)

The most common radioactive isotopes used in geology

Others are also used to evaluate sources of melting and mantle influence in volcanics

Parent	Daughter	Radiogenic ratio	T _{1/2} (a)	λ (a ⁻¹)
⁴⁰ K ^a	⁴⁰ Ar	⁴⁰ Ar/ ³⁹ Ar	1.251 × 10 ⁹	$5.541 imes 10^{-10}$
⁴⁰ K	⁴⁰ Ca	⁴⁰ Ca/ ⁴⁴ Ca	_	-
⁸⁷ Rb	⁸⁷ Sr	⁸⁷ Sr/ ⁸⁶ Sr	4.88×10^{10}	1.42×10^{-11}
¹³⁸ La	¹³⁸ Ce	¹³⁸ Ce/ ¹⁴² Ce	1.02×10^{11}	6.80×10^{-12}
¹⁴⁶ Sm	¹⁴² Nd	¹⁴³ Nd/ ¹⁴⁴ Nd	1.03×10^{8}	$6.73 imes10^{-9}$
¹⁴⁷ Sm	¹⁴³ Nd	¹⁴² Nd/ ¹⁴⁴ Nd	1.06×10^{11}	6.54×10^{-12}
¹⁷⁶ Lu	¹⁷⁶ Hf	¹⁷⁶ Hf/ ¹⁷⁷ Hf	$3.78 imes 10^{10}$	$1.83 imes 10^{-11}$
¹⁸² Hf	¹⁸² W	¹⁸² W/ ¹⁸⁴ W	8.9×10^{6}	$7.8 imes 10^{-8}$
¹⁸⁷ Re	¹⁸⁷ 0s	¹⁸⁷ 0s/ ¹⁸⁸ 0s ^b	4.16×10^{10}	1.666×10^{-11}
²³² Th	²⁰⁸ Pb	²⁰⁸ Pb/ ²⁰⁴ Pb	1.40×10^{10}	$4.94755 imes 10^{-11}$
²³⁵ U	²⁰⁷ Pb	²⁰⁷ Pb/ ²⁰⁴ Pb	7.04×10^8	9.8485×10^{-10}
²³⁸ U	²⁰⁶ Pb	²⁰⁶ Pb/ ²⁰⁴ Pb	$4.47 imes 10^{9}$	1.55125×10^{-10}
(U,Th)	⁴ He	³ He/ ⁴ He ^c or ⁴ He/ ³ He	Ξ	-

 Table 1
 Radiogenic isotope systems commonly used in geology as chronometers and tracers.

(Ellam, 2021)

Radiometric dating Uranium – Lead dating

As mass spectrometers were developed mainly during the Manhattan Project (1942-1946), geologists saw the potential to use the decay of uranium isotopes to stable lead isotopes as a geological chronometer (Ellam, 2021). Patterson (1956) determined the age of the Earth by U-Pb dating of a meteorite troilite to $4.55 \pm 0.07 \times 10^9$ Years. The methods evolved during the latter half of the 1900s (Ellam, 2021), and several methods for both in situ anaylsis and laboratory analysis were developed (Schaltegger et al., 2015).

Table 1

Charted strengths and weaknesses of the three methods of U–Pb dating. Sources: [1] Schmitt et al. (2010), [2] Frei and Gerdes (2009), [3] Cottle et al. (2009).

	ID-TIMS	SIMS	LA-ICP-MS
Absolute age resolution (2 σ)	U–Pb high to very high: $\leq 0.1\%$ precision	U-Th and U-Pb ca. 1-2%; very high	U-Pb ca. 2%
	and accuracy	(~10 ³ -10 ⁴ years) for U-Th dating <300 ka	Th-Pb ca. 3%
Spatial resolution	Poor (mixing of age domains in	Excellent (sub-µm in depth profiling);	Good (20-30 µm laterally, single µm vertically,
	single crystals hardly avoidable)	quasi non-destructive	depending on analytical system)
Useful yield for U	<1% (as UO ⁺)	~1-2% (as UO ⁺) depending on primary	Very variable (0.01–2.8%) depending on type of
		beam species and oxygen flooding	mass spec ^a
Useful yield for Pb	High (~5%), depending on the source of	High (~1%) [1]	Intermediate (~0.2%–0.4%) to high (2%) depending
	Si-gel		on type of mass spec [2] ^a
Time requirements for sample	Slow (digestion and chemical separation)	Fast (CL imagery, volumetric excavation	Very fast (CL imagery, volumetric excavation rate
preparation and analysis		rate ~0.1 μ m ³ /s/nA primary beam) [1]	~0.125 μ m ³ /pulse at 2.4 J cm ⁻² fluence) [3]
Preferred geologic applicability	Volcanic and plutonic systems of any age	Young volcanic systems with volcanic	Detrital provenance studies, young volcanic and
		and plutonic enclaves; metamorphic	plutonic systems, metamorphic systems, in
		systems; microcrystal and in situ analysis	situ analysis

^a Useful yields in % (=ions detected/total number of atoms in sample volume for a species of interest) for U and Pb, respectively; for quadrupole-ICP-MS: 0.01%, 0.01%; for single collector, sector-field ICP-MS: 0.3%, 0.2%; for multicollector ICP-MS: 0.4–2.8%, 0.3–2%.

From: (Schaltegger et al., 2015)

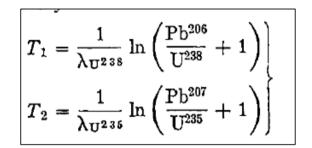
Radiometric dating Uranium – Lead dating

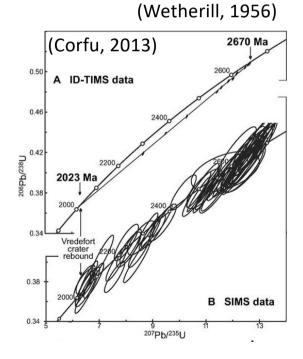
U-Pb age is calculated by the equation to the right $\rightarrow \lambda$ is the decay constant for each system.

The ages calculated for each system (T_1, T_2) should be equal as long as:

- 1. No loss of Uranium or Lead (closed system)
- 2. No gain or loss of intermediate phases (e.g. radon)
- 3. Proper corrections for initial lead
- 4. Proper chemical analysis and decay constants (Wetherill, 1956)

Ages are then plotted in a concordia diagram. Points that fall off the concordia curve but still adhere to a straight line can be used to infer an event that has led to loss of lead (e.g. metamorphic event). These points form a discordant line and intercept the concordia curve at true age (upper intercept) and age of alteration (lower intercept)(Corfu, 2013).





Radiometric dating Uranium – Lead dating Minerals:

Zircon (ZrSiO₄)

Rutile (TiO₂)

Xenotime (YPO₄)

- Monazite ((Ce,La,Th)PO₄)
- Titanite ((sphene, CaTiSi0₅))
 Uraninite (UO₂)
- Baddeleyite (ZrO₂)
- Perovskite (CaTiO₃)

- Calcite/aragonite (CaCO₃)
- Thorite ((Th,U)SiO₄)
- Apatite Ca₅(PO₄)₃(F,Cl,OH)
 Pyrochlore (Na,Ca)₂Nb₂O₆(OH,F)
- Allanite (Ca₂(Al³⁺, Fe³⁺, Fe²⁺)₃Si₃O₁₂[OH]

Most useful minerals have little to none common Pb, but care should be taken.

(Parrish, 2013)

Radiometric dating Rubidium-Strontium dating

- A widely used and powerful dating tool for igneous rocks, metamorphic events and in special circumstances fluid events, volcanic eruptions and sedimentary sequences.
- Rb-87 decays to Sr-87, with a half-life of approx. 49 billion years.
- Different mineral phases/mineral phase compared to whole-rock, needed for calculating isochron.
- ID-TIMS gives the best result, but in-situ techniques are being utilized (CC-MC-ICPMS/MS)(Bevan et al., 2021)
- Low closing temperature makes the Rb-Sr system susceptible to resetting (but useful for e.g. metamorphic events, hydrothermal events).
- Uncertainties are generally higher than e.g. CA-ID-TIMS U-Pb dating, but decent results are possible with state of the art equipment and procedures (Nebel et al., 2011).

$$\frac{\frac{^{87}\text{Sr}}{^{86}\text{Sr}}(t) = \frac{^{87}\text{Sr}}{^{86}\text{Sr}}(t_0) + \frac{^{87}\text{Rb}}{^{86}\text{Sr}}(e^{\lambda t} - 1)}{\checkmark}$$

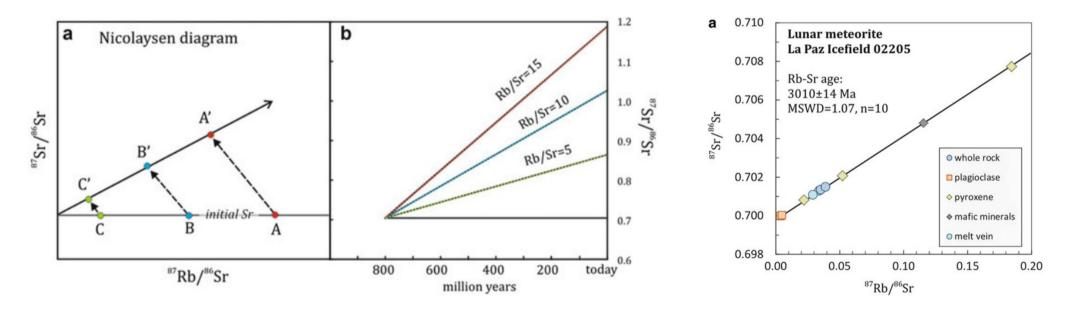
$$\frac{1}{1}$$

$$t = \frac{1}{\lambda} \cdot \ln\left\{1 + \left[\left(\frac{^{87}\text{Sr}}{^{86}\text{Sr}}\right) - \left(\frac{^{87}\text{Sr}}{^{86}\text{Sr}}\right)_{\text{initial}}\right] / \left(\frac{^{87}\text{Rb}}{^{86}\text{Sr}}\right)\right\}$$

Radiometric dating Rubidium-Strontium dating

Isochron plotting:

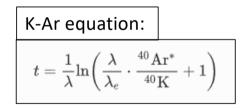
The slope of the isochron line gives the age.



(Nebel et al., 2011)

Radiometric dating K-Ar and Ar-Ar dating

- Suitable for dating materials from the age of the Solar system to the Paleocene.
- K-Ar especially suited for potassium-bearing fine grained rocks (clays, glauconites...).
- K-Ar disadvantages: Thermally sensitive (metamorphism, slow cooling, reheating...), needs samples from two areas of a mineral heterogeneties can be detrimental.
- Ar-Ar can date single grains needs only one sample.
- Ar-Ar is less uncertain (typically less than 0.5%)
- Ar-Ar needs expensive equipment.
- Ar-Ar more calculation needed for corrections (artificial Ar isotopes and neutron irradiation).



Ar-Ar equation:

$$t_u = rac{1}{\lambda} {
m ln} iggl\{ rac{\left({^{40}}{
m Ar}{
m r}^*/{^{39}}{
m Ar}_{
m K}
ight)_u}{\left({^{40}}{
m Ar}{
m r}^*/{^{39}}{
m Ar}_{
m K}
ight)_s} igg(e^{\lambda t_s} - 1 igg) + 1 iggr\}$$

(Lee, 2015)

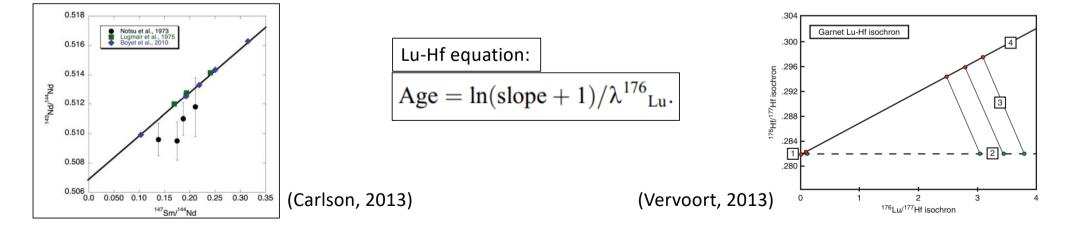
Radiometric dating Sm-Nd and Lu-Hf dating

Sm-Nd:

- The most resillient to resetting durable through high temperatures (can date rocks that have been through metamorphosis).
- Particularly useful for zircon-free rocks.
- Measures partial melting and crystal fractionation.
- Chondrite values are inferred to reflect the initial Earth values.

Lu-Hf:

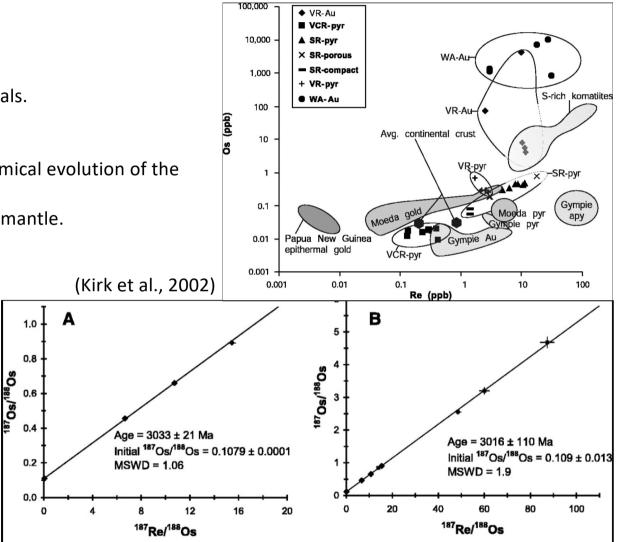
- Like Sm-Nd resillient to resetting.
- Needs different mineral phases to produce an isochron.
- Works for zircon-free rocks (e.g. ultramafic rocks)
- Subduction zone processes through lawsonite.
- Chondrite values are inferred to reflect initial Earth values.



Radiometric dating Re-Os dating

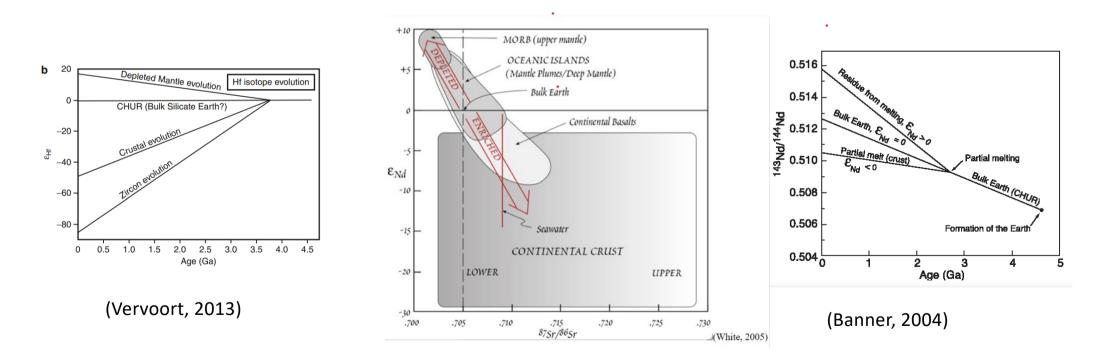
- Siderophile concentrated in sulfides and metals.
- Can date sulfides and metals.
- Calculated by Isochron method.
- Re-Os isotopic ratios used to study the geochemical evolution of the mantle.
- Used to infer ancient crustal recycling into the mantle.
- Possibly a depth of melt indicator
- Dates metallic meteorites

(Morgan, 1998)



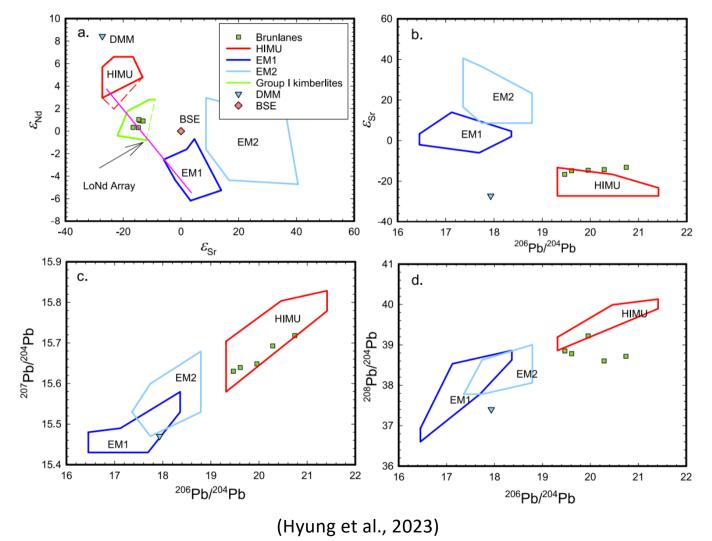
Tracer isotopes Bulk Silicate Earth and CHUR

CHUR (the Chondritic Uniform Reservoir) is based on the assumption that the isotopic composition of refractory elements like Hf and Nd was homogenous in the solar nebula, and can be approximated by chondritic meteorites. Whether the Earth is strictly chondritic is debated, but CHUR still provides a valuable reference value for the initial Earth composition. The lithophile and refractory charachter of both the Sm-Nd and the Lu-Hf systems makes them vital to understand the planetary evolution (Vervoort, 2013).



Hyung et al. (2023) connected the alkalic ultramafic melilinite and nephelinite lavas from the Brunlanes area close to Skien (B1 in the Oslo Rift volcanic stratigraphy) to a mantle plume rising from the African LLSVP through comparisons of the geochemistry, trace elements, REE profile, major element composition, melt modelling and isotopic ratios. Data from the East African Rift System, Group 1 kimberlites and Siberian Flood Basalt Province was used to tie the Brunlanes rocks to its source.

Tracer isotopes



References:

- BANNER, J. L. 2004. Radiogenic isotopes: systematics and applications to earth surface processes and chemical stratigraphy. *Earth-Science Reviews*, 65, 141-194.
- CARLSON, R. W. 2013. Sm-Nd dating. Encyclopedia of Scientific Dating Methods. Springer Science+Business Media Dordrecht.
- CORFU, F. 2013. A century of U-Pb geochronology: The long quest towards concordance. Bulletin, 125, 33-47.
- ELLAM, R. M. 2021. Radiogenic isotopes and mantle evolution.
- HYUNG, E., SEDAGHATPOUR, F., LARSEN, B. T., NEUMANN, E.-R., ERIKSEN, Z. T., PETAEV, M. I. & JACOBSEN, S. B. 2023. A peridotite source for strongly alkalic ultrabasic HIMU lavas of the Oslo Rift, Norway. *Chemical geology*, 622, 121377.
- KIRK, J., RUIZ, J., CHESLEY, J., WALSHE, J. & ENGLAND, G. 2002. A Major Archean, Gold- and Crust-Forming Event in the Kaapvaal Craton, South Africa. *Science*, 297, 1856-1858.
- MORGAN, J. W. 1998. rhenium–osmium dating methodRhenium-osmium dating method. Geochemistry. Dordrecht: Springer Netherlands.
- NEBEL, O., SCHERER, E. E. & MEZGER, K. 2011. Evaluation of the 87Rb decay constant by age comparison against the U–Pb system. *Earth and Planetary Science Letters*, 301, 1-8.
- PARRISH, R. 2013. Uranium–Lead Dating. In: RINK, W. J. & THOMPSON, J. (eds.) Encyclopedia of Scientific Dating Methods. Dordrecht: Springer Netherlands.
- PATTERSON, C. 1956. Age of meteorites and the earth. Geochimica et Cosmochimica Acta, 10, 230-237.
- SCHALTEGGER, U., SCHMITT, A. K. & HORSTWOOD, M. S. A. 2015. U–Th–Pb zircon geochronology by ID-TIMS, SIMS, and laser ablation ICP-MS: Recipes, interpretations, and opportunities. *Chemical geology*, 402, 89-110.
- VERVOORT, J. 2013. Lu-Hf Dating: The Lu-Hf Isotope System. *In:* RINK, W. J. & THOMPSON, J. (eds.) *Encyclopedia of Scientific Dating Methods*. Dordrecht: Springer Netherlands.
- WETHERILL, G. W. 1956. Discordant uranium-lead ages, I. Eos, Transactions American Geophysical Union, 37, 320-326.